#### INNOVATION Z Project No.21

Thermoplastic Resin for Denture Base (Resin Material for Dental Milling and Machining)

#### **KZR-CAD** Denture PC

Resin Material for Dental Milling and Machining **KZR-CAD** Provisional PC

## KZR-CAD デンチャーPC

KZR-CAD Denture PC Thermoplastic Resin for Denture Base (Resin Material for Dental Milling and Machining)



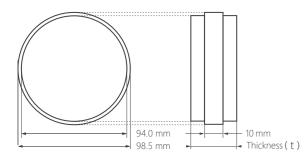
Shade	Thickness (t)				
Shade	25mm	30mm			
A2					
Pink	•	•			
Clear					



KZR-CAD Provisional PC Resin Material for Dental Milling and Machining



Shade	Thickness (t) 20mm			
A2	•			



# Digital Dentistry with Polycarbonate



Abrasion Resistance Property Brush Abrasion Test (50,000 times)



Impact Resistance Property

YAMAKIN CO., LTD. 1090-3 Otani, Kamibun, Kagami-cho, Konan-shi, Kochi, 781-5451 Japan https://www.yamakin-global.com

Manufacturer

Head Office: 1090-3 Kamibun, Kagami-cho, Konan-shi, Kochi, 781-5451, Japan Branch Office: Osaka, Tokyo, Nagoya, Fukuoka, Sendai, JAPAN Factory and R&D: Kochi, JAPAN P: +81-887-55-0281 E: contact@yamakin-gold.co.jp







Hard to Absorb Water

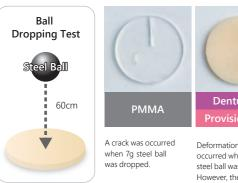
Using together with Nu:le Coat

Achieve More **Aesthetic Quality** 

# Polycarbonate with Excellent Impact and Abrasion Resistance

### Impact Resistance Test

Steel balls, weighing 7g, 14g, 24g, 33g, 65g, 112g, 175g, 201g, 372g and 508g, were dropped from a height of 60cm on to the specimen until it is cracked. As a result of this ball dropping test, deformation was occurred a little bit when a 508g steel ball was dropped. However, there was no crack occurred for KZR-CAD Denture PC and KZR-CAD Provisional PC. Therefore, damage due to unexpected shocks can be prevented during the processes.

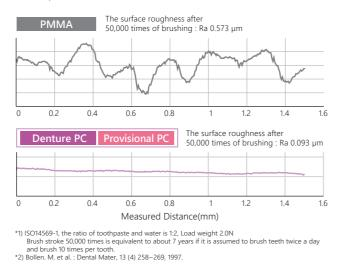




occurred when 508g steel ball was dropped. However, there is no crack

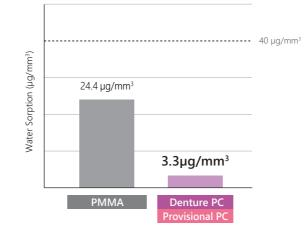
### Brush Abrasion Test

Excellent abrasion resistance of KZR-CAD Provisional PC / Denture PC was confirmed by brush abrasion test (50,000 times)<sup>\*1</sup>) It is reported that plaque adhesion is increased rapidly when the surface roughness exceeds 0.2 µm.<sup>\*2</sup>) However, even after 50,000 times of brushing, the surface roughness of KZR-CAD Provisional PC / Denture PC is less than 0.2 µm.




### Water Sorption Test

The result of water sorption test show a very low water sorption of KZR-CAD Provisional PC / Denture PC, approximately one-seventh that of PMMA, and it is expected that deterioration in the oral cavity will be hardly occurred.



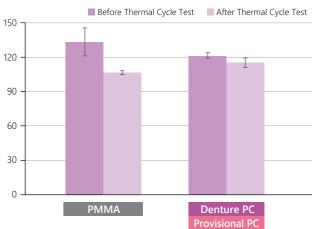
ISO10477 (Water sorption amount : Not more than 40µg/mm

igth(MPa)



#### Flexural Strength Test

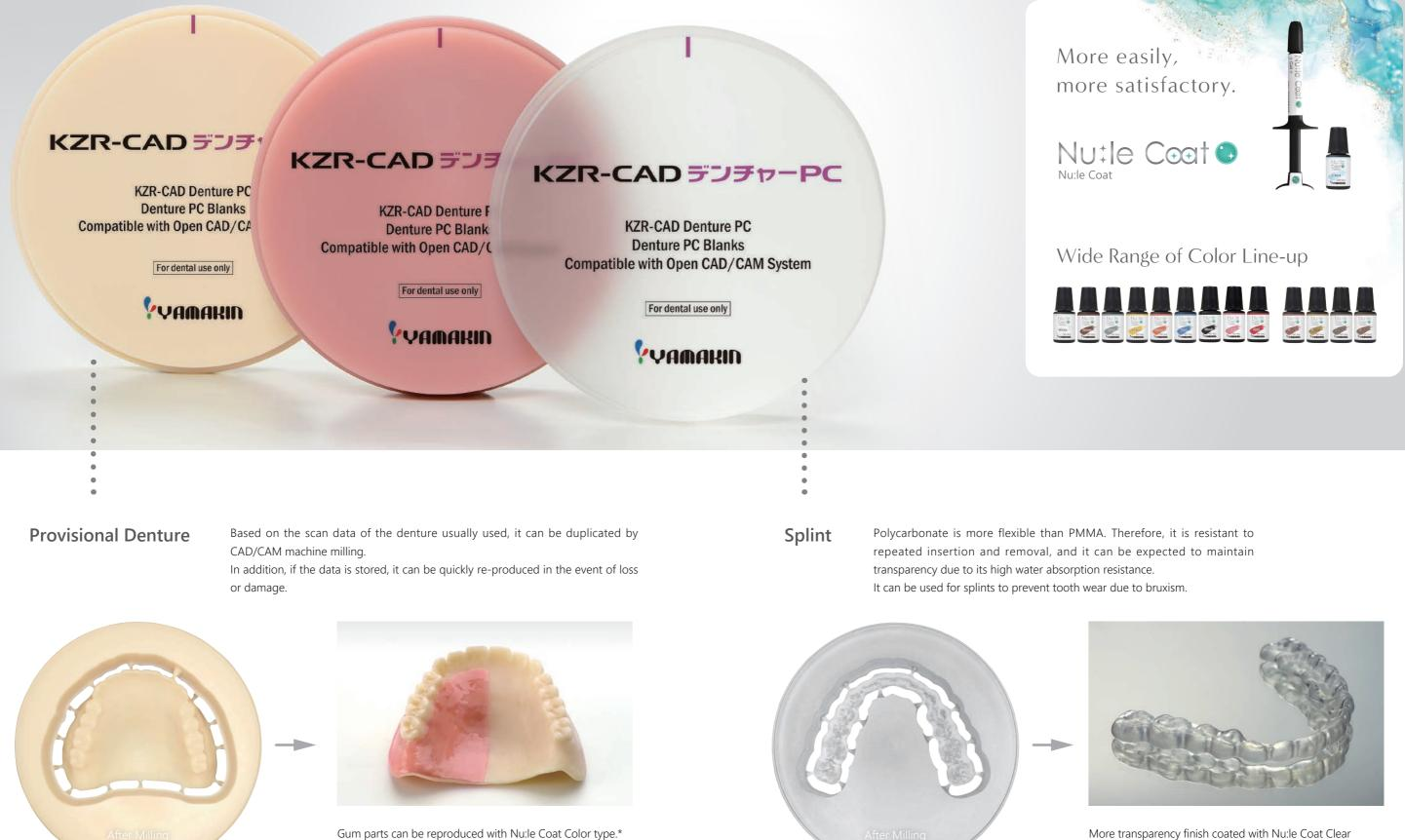
Compared to PMMA in flexural strength test, the decrease in flexural strength of KZR-CAD Provisional PC / Denture PC after thermal cycle tests is smaller. Therefore, it is expected that strength of KZR-CAD Provisional PC / Denture PC can be maintained.



Thermal cycle test conditions: 5000 time of immersions in distilled water at 4°C and 60°C for 1 minute each

## KZR-CAD デンチャーPC

# Innovation through Digital Technology



\*Please keep the thickness of Nu:le Coat less than 40µm (about 3 layers).

More transparency finish coated with Nu:le Coat Clear Autoclave sterilization is possible after applying Nu:le Coat

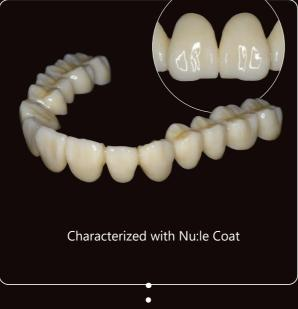
## KZR-CAD JUEPC

# Provisional restoration that the final image can be visualized.



It is advantages of provisional restoration that checking and correcting the shape easily with CAD data before milling and milling the final with the same CAD data. Moreover, the most suitable finishing way can be chosen from polishing or application of Nu:le Coat (applying Liquid Clear, Liquid color types or shade types) depending on the patients or cases. Please take advantage of KZR-CAD Provisional PC to achieve both efficiency and beauty that is befitting the digital age.





Suitable finish of provisional restorations can be achieved with polishing or application of Nu:le Coat Liquid Clear. Set with temporary a cementing material.



Polished Finish (Maxillary bilateral central incisors)



Characterizing or shade adjustment with Nu:le Coat is

recommended for the cases requiring long-term attachment.

Image of inter oral use



Characterization material for resin Pre-treatment for PEEK

Nu:le Coat Controlled Medical Device – Dental glazing material (Coloring material for polymer-based crown, Bonding Material for Dental Resin)



Single Package Nu:le Coat Liquid Clear (6ml) Nu:le Coat Liquid (4ml) 13 colors White, Gray, Brown, Yellow, Orange, Blue, Red, Pink, Black A plus, B plus, C plus, D plus

Single Package Nu:le Coat Gel (2ml)

Set Package Intro Set

• Nu:le Coat Liquid Clear (6ml) : 1 pc • Nu:le Coat Gel (2ml) : 1 pc • Round Brush : 1 pc • Flat Brush : 1 pc Disposal Plate : 10 pcs

**Regular Set** 

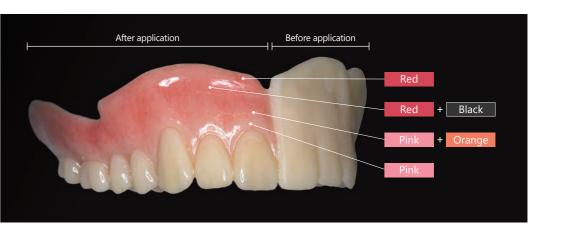
• Nu:le Coat Liquid Clear (6ml) : 1 pc • Nu:le Coat Gel (2ml) : 1 pc • Nu:le Coat Liquid (4ml) : White, Gray, Blue, Brown (1 pc each) • Round Brush : 1 pc • Flat Brush : 1 pc • Disposal Plate : 20 pcs

#### Set Contents

Туре	Gel	Liquid													
Color	Clear	Clear	White	Gray	Brown	Yellow	Orange	Blue	Red	Pink	Black	A Plus	B Plus	C Plus	D Plus
Intro Set	•	•													
Regular Set	•	•	•	٠	•			٠							
Full Set	•	•	•	•	•	•	•	•				•	•	•	•


### **Gum Shades**

There are also Gum shade line-up (Red, Pink and Black) for denture application or Gum expression.



Characterized resin frame by Nu:le Coat Liquid Red, Pink, Black and Orange

A photo provided by : DENTAL OFFICE EHARA (Nishi-ku, Osaka-shi, Osaka Prefecture, Japan) ; Dr. Daisuke Ehara



#### **Light Curing Time**

	Usage	Equipment*1	Time		
Laboratory Use	Pre-curing*3		5 sec.		
	Temporary curing*4	LED CURE	30 sec.		
	Final curing	Master	60 sec.		
	Pre-treatment for PEEK		30 sec.		
Chairside Use*2		Dental	Pre-curing STD 10 sec.		
		Curing Light	Final curing STD 20 sec.		

- \*1) When using a photopolymerization device other than those listed above, refer to IFU for each system and check that the effective wavelength (e.g. purple LED: peak output wavelength 400  $\pm$  20 nm) is suitable for the material before use. For the effective wavelength, please contact the distributor of the photopolymerisation device.
- \*2) For intraoral use and large application areas, multiple light irradiations should be performed
- \*3) When applying Liquid type over Liquid type. \*4) Please refer IFU for more details for followings When applying Gel Type over Liquid Type. When using for internal characterization
- When applying over PAEK-based materials.

#### Full Set

- Nu:le Coat Liquid Clear (6ml) : 1 pc
- Nu:le Coat Gel (2ml) : 1 pc
- Nu:le Coat Liquid (4ml) : White, Gray, Blue, Brown, Yellow, Orange, A Plus, B Plus, C Plus, D Plus (1 pc each)
- Round Brush : 1 pc • Flat Brush : 1 pc
- Disposal Plate : 30 pcs

